## **VURSA kd SERIES SHOWER STALL**

Patent No.: US 8,918,927 B1





**MULTI-PIECE MODEL** 



SH3P-6032 (3-piece / end drain / single seat)

Rough-In Dimensions	60" wide x 33-1/4" deep x 76-3/4" high (w/ 4-inch dam)
Finished Dimensions	60" wide x 32" deep x 75-1/2" high (w/ 4-inch dam)
Unit Features	<ul> <li>Three - Piece Fiberglass Composite Construction</li> <li>Sanitary Grade Polyester Gelcoat Surface</li> <li>Front-Side Installation With Minimal Sealant Requirements</li> <li>3-3/8" Dia. End Drain</li> </ul>
	<ul> <li>Anti-Drip Front Dam Ledge</li> <li>Corner Accessory Ledge</li> <li>Generous, Multi-Level Back Wall Shelving</li> </ul>



**Home Innovation** LAB CERTIFIED M

Single, Ergonomic Right or Left Hand Seat

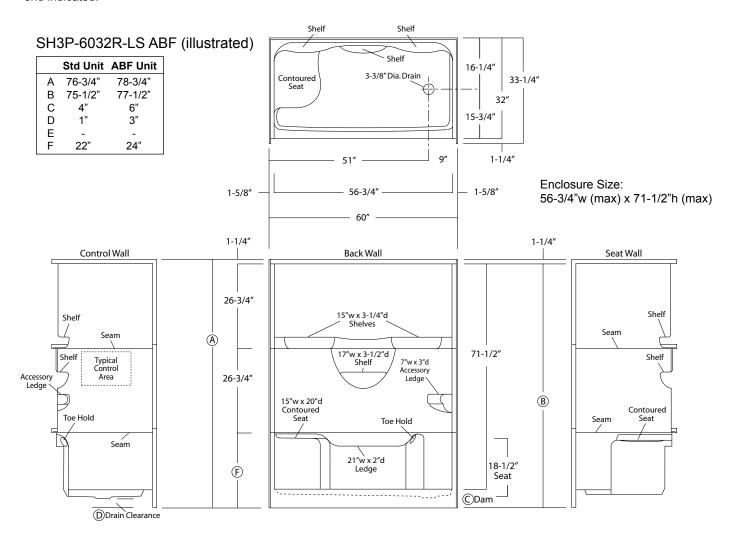
Ergonomic Corner Foot Rest For Shaving Wall Design Accommodates Grab Bar Applications

- Textured Floor Pattern
- 1/2-inch Balsa Wood Core Floor Structure
- Special Notes Optional ABF Model (provides 3-inches of drain clearance)
  - 'QwikClic' Technology
  - Factory Applied Reinforcement Packages Available
  - Factory Applied Bar Packages Available

## **VURSA kd SERIES SHOWER STALL**

Order No.:SH3P-6032R-LS (RH drain-LH seat / 4" dam) SH3P-6032L-RS (LH drain-RH seat / 4" dam) Order No.:SH3P-6032R-LS ABF (RH drain-LH seat / 6" dam) SH3P-6032L-RS ABF (LH drain-RH seat / 6" dam)

60" x 32", 3-piece gelcoated fiberglass shower with 'QuikClic', front side installation, 4" low profile dam (1" drain clearance) multi-level back wall shelves, corner accessory ledge, integrated toe hold/shaving rest, molded end seat, and drain on end indicated.



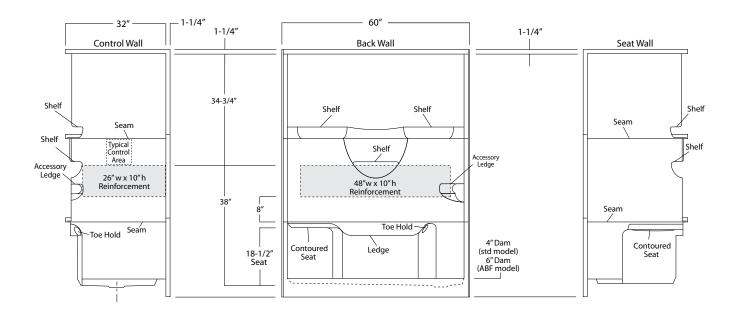


## Package Order No.: FH (Fair Housing wall reinforcement)



Package Includes: Factory applied, HUD-FHA compliant (Fair Housing), structurally reinforced wall areas (as shown) for independent field application of bars.

NOTE: Factory installed stainless steel shower curtain rod available.

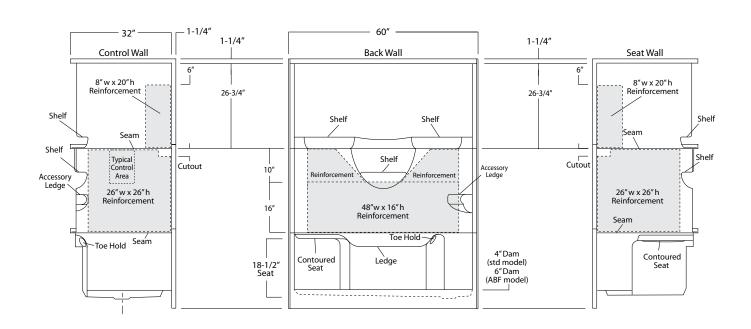


## Package Order No.: 3SM (3-side, mid-level wall reinforcement)



Package Includes: Factory applied, 3-side, mid-level, structurally reinforced wall areas (as shown), exceeding 'Fair Housing' (HUD/FHA) requirements, for independent field application of bars.

NOTE: Factory installed component packages available with listed reinforcement.





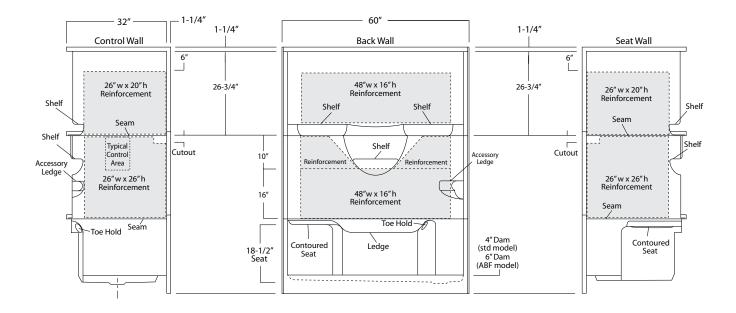
Package Order No.: 3SF (3-side, full-wall reinforcement)



ActivLife

Package Includes: Factory applied, 3-side, full-wrap, structurally reinforced wall areas (as shown), exceeding 'Fair Housing' (HUD/FHA) requirements, for independent field application of bars.

NOTE: Factory installed component packages available with listed reinforcement.



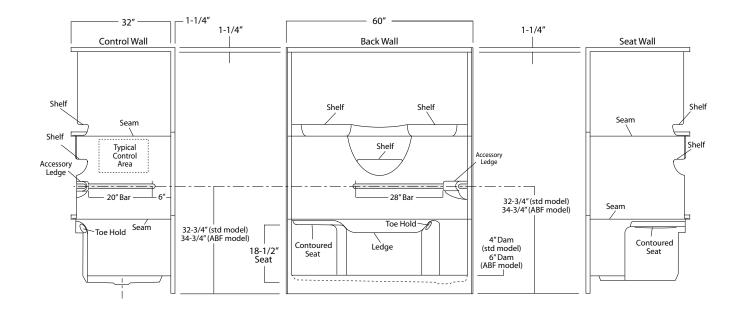
Package Order No.: BP1-60 (2-bar only package)

Upgrade Package No.: BP1-60 WHT (1-1/4" dia., white powder coat, 2-bar only package)

BP1-60 OFW (1-1/4" dia., off-white powder coat, 2-bar only package)

BP1-60 SNK (1-1/4" dia., satin nickel, 2-bar only package)

Package Includes: Factory installed, 1-1/2" dia. stainless steel, 2-bar package with basic reinforcement for components (as shown). NOTE: Positioning of factory installed components allow for the installation of a shower enclosure.





Package Order No.: BP2-60 (3-bar only package)

Upgrade Package No.: BP2-60 WHT (1-1/4" dia., white powder coat, 3-bar only package)

BP2-60 OFW (1-1/4" dia., off-white powder coat, 3-bar only package)

BP2-60 SNK (1-1/4" dia., satin nickel, 3-bar only package)

Package Includes: Factory installed, 1-1/2" dia. stainless steel, 3-bar package with basic reinforcement for components (as shown). NOTE: Positioning of factory installed components allow for the installation of a shower enclosure.

