

Cosmo Collection FLARE

(**J84**) 67" x 30" x 23"

APPROX. OPERATING GALLONS: 63 AIR INJECTORS: 35

GENERAL


- High-gloss, High-impact, UV-resistant acrylic will not dull or fade
- Leveling feet
- Integrated linear linear waste & overflow (standard chrome)
 White available

SYSTEM

- Seamless air injectors around tub perimeter
- Highly variable speed blower motor with 600 watt heater: 115 Volt - 10 Amps - 1 HP
- Blower must be remote mounted at installation
- Electronic keypad control with variable speeds and 3 settings Pulse, Wave, or Continuous

COLORS AVAILABLE

White



Sold separately. Not required for tub install

COSMO ABOVE FLOOR DRAIN KIT

- Freestanding tub rough-in
- Install before tile
- Designed to be installed in a 8" to 10" joist space
- Can be installed with waterproof membrane





FOR **INFORMATION** OR TO **PLACE AN ORDER** CALL 1.800.288.7771



TECHNICAL SPECIFICATIONS

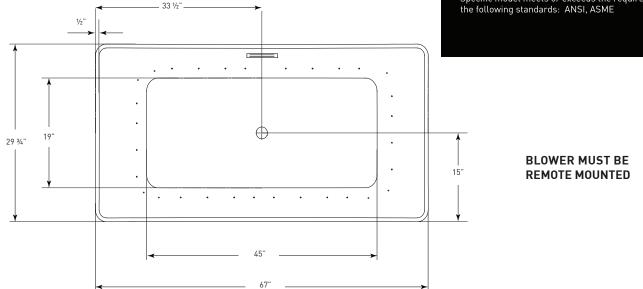
FLARE J84 67" x 30" x 23" RECTANGLE AIR

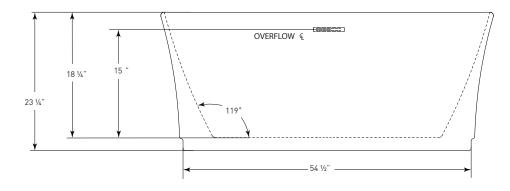
ELECTRICAL SPECIFICATIONS

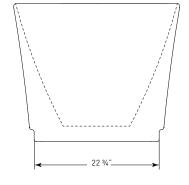
110/115 Volts Required Electrical Service Standard Air 20 amp GFI Each blower must be protected by a dedicated GFI breaker (refer to local codes). Cannot be more than 15 ft from the tub.

CODES/STANDARDS APPLICABLE

Specific model meets or exceeds the requirements for the following standards: ANSI, ASME









JETTACORP.COM

INSTALLATION: Measure tub before installing. Dimensional variance on drawings my be +/-1/2 inch and are subject to change without notice

© 2019 Jetta Corporation. All rights reserved. Specifications are subject to change without notice. REV 04/2021