

COLONIAL (E02S)

72" x 36" x 20" END DRAIN

The comfort of arm and foot rests coupled with its ease of installation make the E02S skirted model a perfect solution.

FEATURES

- High-gloss/high-impact, UV-resistant acrylic will not dull or fade
- Installation: Drop-in
- Minimalist tub profile with a self leveling rim
- 1 person bathing well
- Lumbar support and sculpted armrests

AVAILABLE MODELS

- Soaker
- Whirlpool
- Air

OPTIONS

- Waste and overflows
- Spa pillows

COLORS

White, Biscuit

OPERATING GALLONS

40 (Approximate)





SKIRT



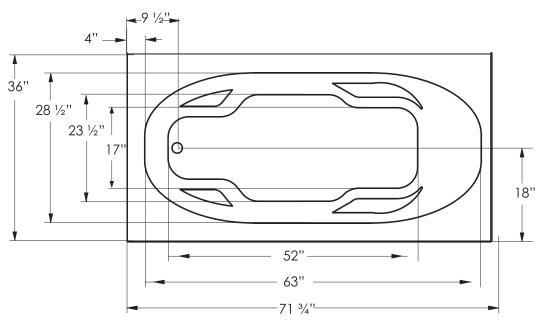


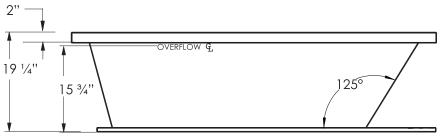


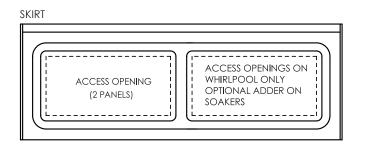
JETTA SOAK HYDROTHERAPY

72" x 36" x 20"

END DRAIN







ELECTRICAL SPECIFICATIONS

Required Electrical Service 110/115 Volts | 15 amp GFI

CODES/STANDARDS APPLICABLE

Specific model meets or exceeds the requirements for the following standards: ANSI, ASME

DROP-IN CUT OUT DIMENSIONSSubtract 1" from length and width dimensions
Actual cut out dimension 71" x 35"

SHIPPING WEIGHT 195 lbs

*Required only if optional mood or LED light is specified

INSTALLATION: MEASURE TUB BEFORE BUILDING TUB DECK.

For best results, Jetta Corporation recommends 1"-3" of mortar bedding under the tub base for maximum support. Contact Jetta for details. Dimensional variance on drawings may be +/-1/2 inch and are subject to change without

JETTACORP.COM



© 2021 Jetta Corporation. All rights reserved. Specifications are subject to change without notice. REV 08/2021