

Cosmo Collection ATLAS

(J810M) 59" x 32" x 23"

APPROX. OPERATING GALLONS: 62 AIR INJECTORS: 31

GENERAL

- 2-piece design
- High-gloss, High-impact, UV-resistant acrylic will not dull or fade
- Leveling feet
- Integrated linear waste & overflow (standard chrome)
 - -White available

SYSTEM

- Seamless air injectors around tub perimeter
- Highly variable speed blower motor with 600 watt heater:
 115 Volt 10 Amps 1 HP
- Blower must be remote mounted at installation
- Electronic keypad control with variable speeds and 3 settings - Pulse, Wave, or Continuous

COLORS AVAILABLE


White



Sold separately. Not required for tub install

COSMO ABOVE FLOOR DRAIN KIT

- Freestanding tub rough-in
- Install before tile
- Designed to be installed in a 8" to 10" joist space
- Can be installed with waterproof membrane





FOR INFORMATION OR TO PLACE AN ORDER CALL 1.800.288.7771



TECHNICAL SPECIFICATIONS

ATLAS J810M 59" x 32" x 23" RECTANGLE AIR

4"

31 ½" 17 ¾"

ELECTRICAL SPECIFICATIONS

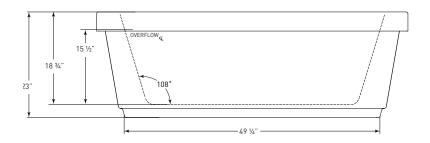
Required Electrical Service 110/115 Volts Standard Air 20 amp GFI Each blower must be protected by a dedicated GFI breaker (refer to local codes). Cannot be more than 15 ft from the tub.

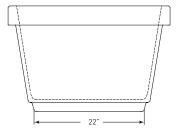
CODES/STANDARDS APPLICABLE

Specific model meets or exceeds the requirements for the following standards: ANSI, ASME

BLOWER MUST BE REMOTE MOUNTED

15 ¾"







JETTACORP.COM

INSTALLATION: Measure tub before installing.

Dimensional variance on drawings my be $\pm 1/2$ inch and are subject to change without notice

© 2019 Jetta Corporation. All rights reserved.

Specifications are subject to change without notice.

REV 04/2021